# KOMATSU®

HM350-2

GROSS HORSEPOWER 304 kW 408 HP

**304 kW** 408

NET HORSEPOWER 294 kW 394 HP

**MAXIMUM GVW 63440 kg** 139,900 lb

ecot3







ARTICULATED DUMP TRUCK

Standard equipment may vary for each country, and this specification sheet may contain attachments and optional equipment that are not available in your area. Please consult your Komatsu distributor for detailed information.

www.Komatsu.com

Printed in Japan 200702 IP.AD(05)



### WALK-AROUND

The HM350-2 with new ecot3 engine, meets the EPA Tier 3 and EU Stage 3A emission regulations, offers all around maximum productivity with faster travel speed and many features that enhance efficiency, while reducing maintenance costs. From rough terrain construction sites to landfills - the HM350-2 has the competitive edge.



Building on the technology and expertise Komatsu has accumulated since its establishment in 1921. GALEO presents customers worldwide with a strong, distinctive image of technological innovation and exceptional value. The GALEO brand will be employed for Komatsu's full lineup of advanced construction and mining equipment. Designed with high productivity, safety and environmental considerations in mind, the machines in this line reflect Komatsu's commitment to contributing to the creation of a better world.

Genuine Answers for Land & Environment Optimization

#### Wide, spacious cab with excellent visibility

- The wide cab offers a comfortable operator and passenger environment
- Viscous mounts support the cab while absorbing vibrations and noise
- Low-noise cab through improved sealing with integrated floor Interior noise level 76 dB(A)
- Additional front under view mirrors provide superior visibility
- Air suspension seat is standard
- Power window (L.H)

#### High performance and environment-friendly SAA6D140E-5 ecot3 engine

- Gross horsepower 304 kW 408 HP
- Meets North American EPA Tier 3 and EU Stage 3A emission regulations for 2006
- Engine power mode selection system realizes both greater productivity and improved fuel economy
- Higher engine output and torque improve productivity in all applications

**Tiltable cab** can be tilted rearward 32 degrees to provide easy service.



#### Fully hydraulic articulated steering

- Light and easy operation
- Minimum turning radius 8.6 m 28'3"

#### Komatsu designed, electronically controlled transmission for a comfortable ride.

F6-R2 counter-shaft type transmission with K-ATOMiCS (Komatsu Advanced Transmission with Optimum Modulation Control System). Transmission shift hold button optimizes the operator control.

#### Easy-to-load body

• Heaped capacity 19.8 m3 25.9 yd3

**GROSS HORSEPOWER** 304 kW 408 HP @ 2000 rpm

**NET HORSEPOWER** 294 kW 394 HP @ 2000 rpm

**MAXIMUM GVW 63440 kg** 139,900 lb



#### Hydro-pneumatic suspension for all terrains.

The hydro-pneumatic suspension in both front and rear suspensions assures a comfortable ride even over rough terrain.

#### Interaxle & differential locks provide excellent traction in rough terrain.

Photo may include optional equipment.

The oil-cooled multiple-disc interaxle lock and differential locks can be turned on and off during travel. In addition, the differential locks can lock up all three axles' differentials for maximum traction.

#### High capacity, reliable, continuously cooled, wet type multiple-disc brakes and retarder

- Fully hydraulic controlled wet multiple-disc brake
- Retarder absorbing capacity (continuous descent) **444 kW** 595 HP

### **PRODUCTIVITY FEATURES**

The combination of high travel speeds and an efficient engine with low emissions delivers maximum productivity at the lowest cost.

#### **Komatsu Technology**



Komatsu develops and produces all major components, such as engines, electronics and hydraulic components, in house.

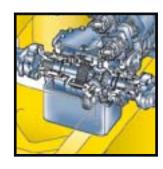
With this "Komatsu Technology," and adding customer feedback, Komatsu is achieving great advancement in technology.

To achieve both high levels of productivity and economical performance, Komatsu has developed the main components with a total control system.

The result is a new generation of high performance and environment friendly machines.

#### High Performance Komatsu SAA6D140E-5 Engine

This engine delivers faster acceleration and higher travel speeds with high horsepower per ton in its class. Advanced technology, such as Common Rail Injection system (CRI), air to air aftercooler, and an efficient turbo-charger enables the engine to meet the North American EPA Tier 3 and EU stage 3A emission regulations. High torque at low speed, impressive acceleration, and low fuel consumption ensure maximum productivity.



#### **Engine Power Mode Selection System**

The system allows selection of the appropriate mode between two modes <Power mode > or <Economy mode> according to each working condition. The mode is easily selected with a switch in the operator's cab.

#### Power mode

Great productivity can be attained by taking a full advantage of high output power. It is appropriate for job sites where larger production at uphill-hauling is required.

#### **Economy mode**

Engine speeds of the maximum output, downshift, and upshift are set to a lower level. It is appropriate for light work on the flat ground.

## Komatsu Designed Electronically Controlled

The Komatsu designed Electronically Controlled Transmission called K-ATOMiCS has been a success in Komatsu's rigid dump trucks. The electronic clutch modulation system ensures proper clutch pressure when the clutch is engaged. The total control system controls both the engine and transmission by monitoring the vehicle conditions. This high technology system assures smooth shifts without shock and maximizes power train life.

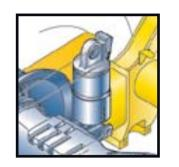
### Komatsu Designed Interaxle and Differential Locking Systems

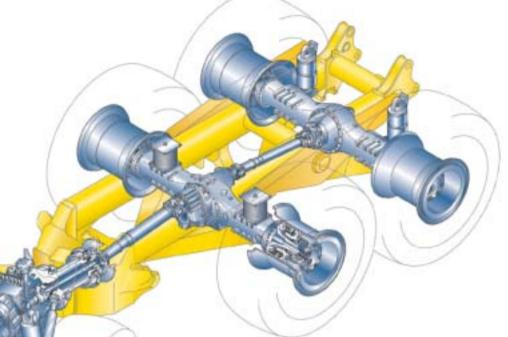
**Countershaft Transmission** 

The full-time six-wheel drive system reduces slippage. A wet multiple-disk interaxle clutch also locks the three axles in unison for greater traction. The interaxle lock and differential locks can be switched on and off while the truck is travelling, thereby boosting productivity. In addition, the differential lock switch, which is a three position switch, can lock up the rear axle differentials only, or all axles for maximum performance in the worst conditions.

#### **Hydro-pneumatic Suspension**

The hydro-pneumatic suspension has been proven on Komatsu's rigid dump trucks. The front axle hydro-pneumatic suspension employs "De Dion" type design, allowing the machine to ride more smoothly over bumps. The rear-axles are mounted on a dynamic equalizer structure equipped with hydro-pneumatic suspension. The entire vehicle's suspension delivers a comfortable ride and maximizes productivity.





### Large Capacity Body and Box Section Frame Structure

The HM350 has the large heaped capacity of 19.8 m³ 25.9yd³ body. The low loading height of 2975 mm 9'9" enables easy loading. The body is built of high strength wear-resistant steel with a Brinell hardness of 400, and the body shape provides excellent load stability. Rugged enough for the toughest jobs, the HM350's frame is designed using a rigid box structure with connecting torque tubes made of high strength low alloy steel.

### Hydraulically Controlled Wet Multiple-Disc Brakes and Retarder

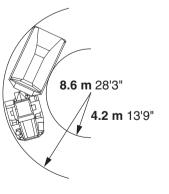
Wet multiple-disc brakes have been proven on Komatsu dump trucks and wheel loaders ensuring highly reliable and stable brake performance. The large-capacity, continuously cooled,wet-multiple disc brakes also function as a highly responsive retarder which gives the operator greater confidence at higher speeds when travelling downhill.

Retarder Absorbing Capacity (continuous descent):

**444 kW** 595 HP

#### **Articulated Steering**

Fully hydraulic articulated steering offers low-effort operating performance and maneuverability. A minimum turning radius of only **8.6 m** 28'3" provides ability to work in tight areas.



In the worst conditions.

### **OPERATOR ENVIRONMENT**

Komatsu has developed a state-of-the-art, wide comfortable cab. The low level of vibration and noise ensure maximum productivity from the operator.

#### **Low-noise Designed Cab**

Integrated cab and floor provide airtight cab. Engine room is also sealed. The low noise and sound insulated muffler /exhaust pipe contribute to reducing sound levels.

All these together offer a quiet and comfortable operator environment.

#### Wide, Spacious Cab with Excellent Visibility

The wide cab provides a comfortable space for the operator and a full size buddy seat. Large electrically operated window and the operator's seat positioned to the left side ensures superior visibility.

#### **Ergonomically Designed Cab**

The ergonomically designed operator's compartment makes it very easy and comfortable for the operator to use all the controls. The result is more confident operation by operators and greater productivity.

The front under view mirrors are increased to two from one, and the rear view mirrors increased to four from two.

Newly employed laminated glass in the windshield assures safe operation. In addition, electric heated rear window facilitates defrosting.



#### **Easy-to-See Instrument Panel**

The instrument panel makes it easy to monitor critical machine functions. In addition, a caution light warns the operator of any problems that may occur. This Komatsu on-board monitoring system makes the machine very friendly and easy to service.

#### **Steering Wheel and Pedals**



#### Built-in ROPS/FOPS cab

These structures conform to ISO 3471-1994 standard.

#### **Hydro-pneumatic Suspension for All Terrains**

The hydro-pneumatic suspension assures a comfortable ride even over rough terrain and ensures maximum productivity and operator confidence.

#### **Viscous Cab Mounts**

Viscous mounts reduce the noise transmitted to the cab and achieve a quiet 76 dB(A) noise level.

#### Air Suspension Seat is Standard

The air suspension, fabric-covered seat which is adjustable to the operator's weight is provided as standard. The air suspension seat dampens vibrations transmitted from the machine and reduces operator fatigue as well as holding the operator securely to assure confident operation.

#### **Electric Body Dump Control Lever**

The low effort lever makes dumping easier than ever.

#### **Supplementary Steering and Secondary Brakes**

Supplementary steering and secondary brakes are standard features.

Steering: ISO 5010-1992, SAE J1511

Brakes: ISO 3450-1996





### **EASY MAINTENANCE**

The HM350-2 has been designed to keep service time down and productivity up by reduced number of grease points, easy access to filters, and longer intervals between oil changes.

#### **Tiltable Cab**

The cab can be tilted rearward 32 degrees to provide easy maintenance/service for the engine and transmission.

Note: An external hydraulic pump is required to tilt the cab or a service crane can be used after easily removing only eight bolts...



#### **Fewer Grease Points**

The number of grease points are minimized by using maintenance-free rubber bushings.

#### **Extended Service Intervals**

In order to minimize operating costs, service intervals have been extended:

- Engine oil 500 hours
- Transmission oil 1000 hours
- Engine oil filters 500 hours
- Transmission oil filters 1000 hours

#### Guards

The following guards are provided as standard:

- Protective grille for rear window
- Engine underguard
- Heavy duty transmission underguard
- Propeller shaft guards
- Exhaust thermal guard
- Fire prevention covers



### **SPECIFICATIONS**



#### ENGINE

Model	Komatsu SAA6D140E-5
Type	
	Turbo-charged, after-cooled, cooled EGR
	6
	<b>15.24 ltr</b> 930 in <sup>3</sup>
Horsepower	
SAE J1995	Gross <b>304 kW</b> 408 HP
ISO 9249 / SAF J1	349 Net <b>294 kW</b> 394 HP
	Direct injection
Governor	Electronically controlled
Lubrication system	
	Gear pump, force-lubrication
	Full-flow type
	Dry type with double elements and
	precleaner(cyclonpack type), plus dust indicator



#### TRANSMISSION

Torque converter 3-elements, 1-stage, 2-phase
Transmission Full-automatic, counter-shaft type
Speed range 6 speeds forward and 2 reverse
Lockup clutch Wet, single-disk clutch
Forward Torque converter drive in 1st gear,
direct drive in 1st lockup and all higher gears
Reverse Torque converter drive and direct drive in all gear
Shift control Electronic shift control with automatic
clutch modulation in all gear
Maximum travel speed 57.1 km/h 35.5 mph



#### AXLES

	0% differential lock	
Differential		



#### SUSPENSION SYSTEM

Front	Hydro-pneumatic suspension
Rear	. Combined hydro-pneumatic
а	nd rubber suspension system



#### STEERING SYSTEM

Type Articulated type, fully hydraulic power	steering
with two double-acting of	ylinders
Supplementary steering Automatically a	
electrically p	oowered
Minimum turning radius, wall to wall	<b>m</b> 28'3"
Articulation angle	direction



Service brakes	Full-hydraulic control, oil-cooled
	multiple-disc type on front and center axles
Parking brake	Spring applied, caliper disc type
Retarder	. Front and center axle brakes act as retarder



#### MAIN FRAME



#### BODY

high tensile strength steel
<b>16 mm</b> 0.63"
8 mm 0.31"
<b>12 mm</b> 0.47"
<b>5495 mm x 2935 mm</b> 18'0" x 9'8" Exhaust heating (option)



#### **HYDRAULIC SYSTEM**

Hoist cylinder	Twin, 2-stage telescopic type
Relief pressure	20.6 MPa 210 kg/cm <sup>2</sup> 2,990 psi
Hoist time	



#### CAE

Dimensions comply with ISO 3471 ROPS (Roll-Over Protective Structure) standard



#### WEIGHT (APPROXIMATE)

Empty weight	
Gross vehicle weight	39,900 lb
Weight distribution:	
Empty: Front axle	57.4%
Center axle	21.6%
Rear axle	21.0%
Loaded: Front axle	31.8%
Center axle	34.2%
Rear axle	34.0%



#### **TIRES**

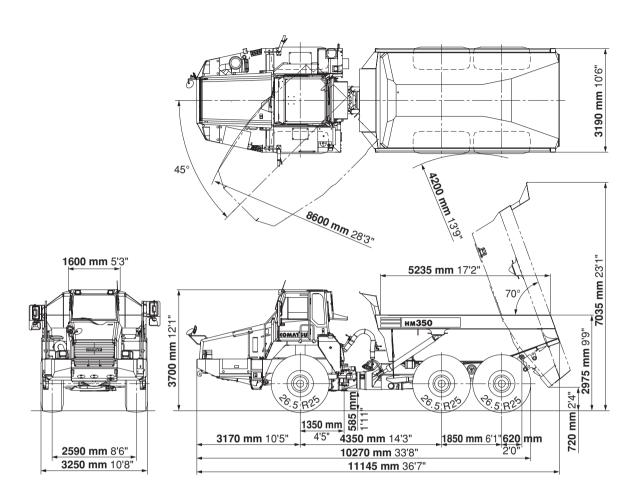


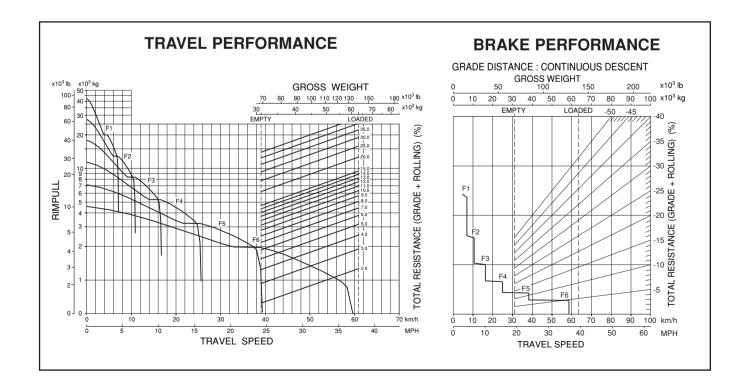
#### SERVICE REFILL CAPACITIES

Fuel tank	<b>493 ltr.</b> 1	30.3	U.S.	Gal
Engine oil	50 Itr.	13.2	U.S.	Gal
Torque converter, transmission and				
retarder cooling	115 ltr.	30.4	U.S.	Gal
Differentials (total)	82.5 ltr.	21.8	U.S.	Gal
Final drives (total)	38 Itr.	10.0	U.S.	Gal
Hydraulic system	180 ltr.	47.6	U.S.	Gal
Suspension (total)	21.2 ltr.	5.6	U.S.	Gal

8









#### STANDARD EQUIPMENT FOR BASE MACHINE

#### **ENGINE:**

- Alternator, 50A/24V
- Batteries, 2 x 12V/136Ah
- Engine, Komatsu SAA6D140E-5
- Exhaust muffler
- Starting motor, 1 x 11.0 kW

#### CAB:

- Air conditioner
- Ashtray
- Cigarette lighter
- Cup holder
- Electronic maintenance display/monitoring system
- Heated rear window
- Operator seat, reclining, air suspension type with retractable 78 mm 3" width seat helt
- Passenger seat
- Power window (L.H)
- Space for lunch box
- Steering wheel, tilt and telescopic
- Sun visor, front window
- Tiltable ROPS cab with FOPS, sound suppression type
- Two doors, left and right

#### LIGHTING SYSTEM:

- Back-up light
- Hazard lights
- Headlights with dimmer switch
- Indicator, stop and tail lights

#### **GUARD AND COVERS:**

- Engine underguard
- Exhaust muffler thermal guard
- Fire prevention covers
- Propeller shaft guards, front and rear
- Transmission underguard

#### SAFETY EQUIPMENT:

- Alarm, backup
- Anti-slip material on fenders
- Automatic supplementary steering
- Coolant temperature alarm and light
- Hand rails for platform
- Horn, electric
- Ladders, left and right hand side
- Protective grille for rear window
- Rearview mirrors
- Steering joint locking assembly
- Under view mirrors

#### BODY:

Electronic hoist control system

#### TIRES:

• 26.5 R25

#### OTHER:

- Centralized greasing
- Differential locks in all axles, clutch type
- Electric circuit breaker, 24V
- Mud guards
- Side marker

### PTIONAL EQUIPMENT

#### CAB:

- Power window (R.H)
- Radio, AM/FM
- Radio, AM/FM with cassette

#### BODY:

- Body exhaust heating kit
- Body cand
   Body liner
- Body linerRock body
- Tail gate, wire type
- Upper side extension, 200 mm 8"

#### LIGHTING SYSTEM:

- Back work lights, left and right side
- Fog lights
- Yellow beacon

#### SAFETY:

• Rear view camera and monitor

#### TIRES:

• 800/65 R29

#### OTHER:

- Alternator, 75A/24V
- Auto Retarder with Accelerator Control (ARAC)
- Fire extinguisher
- Gas charge tool
- Spare parts for first service
- Tool kit
- Vandalism protection